Neo-Dyn[®] Series 185P Vacuum Switch



DESCRIPTION

Compact, tamper proof vacuum switch. Has efficient Nega-Rate[®] Belleville disc spring sensing mechanism. Easy to install.

Operating Pressure Data				
	Fixed Set Point Range		Maximum Recommended	
	Increasing	Decreasing	System Pressure	Proof Pressure
	3 to 25" Hg	2 to 21" Hg	150	250

All values given in psig.

Standard Specifications

Deadband (Differential)

The deadband is 1" Hg or 15% (whichever is greater) of the set point.

Electrical

Snap action electrical switch listed by Underwriters' Laboratories, Inc. and CSA

Electrical Connection

1/2" - 14 NPT male conduit connection with PVC insulated 18 AWG leads 18" long

Pressure Connection

1/4" - 18 NPT Male

Temperature Range

Ambient: -30°F to +160°F (-34°C to +71°C) Media: -30°F to +160°F (-34°C to +71°C)

Shipping Weight

Approximately 6 ounces

Ordering Sequence — Select desired option for each category

OPTIONS

Wetted Material

1 Aluminum port, Teflon coated polyimide diaphragm, Buna-N O-Ring

Electrical Form

- C 5 amps and 125 or 250 VAC; 5 amps resistive, 3 amps inductive 28 VDC
- CC 5 amps and 125 or 250 VAC; 5 amps resistive, 3 amps inductive 28 VDC

Enclosure

3 Meets or exceeds the requirements of NEMA Type 3, 3R, 3S, 4, 4X and 13

Miscellaneous

- A Epoxy paint exterior extra protection for severe environments
- B Viton O-Ring
- C EPR O-Ring
- M Gold electrical contacts for extremely low current applications
- R 72" Electrical free leads

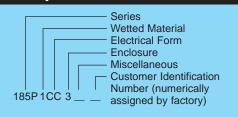
Special (Consult representative or factory)

- Electrical connection per MS33678-10SL-3P
- Non-catalog set point, deadband and/or proof pressure
- 11 amps 125/250 VAC electrical rating
- Operating temperature capability from -65°F to +350°F
- Brass port, Teflon coated polyimide diaphragm and EPR O-Ring

Ordering Procedure

- Specify set point, increasing or decreasing
- Specify media
- Insert available option number or letter designation as required

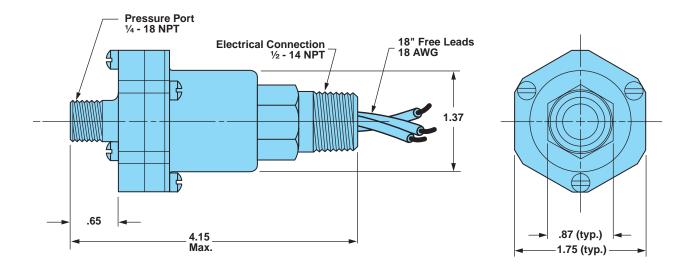
Example



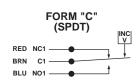
Factory Set/Tamper Proof 2 to 25" Hg




Envelope Dimensions



Electrical Form





Basic Principles of Design

